


Starter Task:

Can you identify the note names above and below the stave?



Remember:

In music, the pattern of notes repeat from A - G.

TODAY'S LESSON

Learning Intention

- Today we will *develop* our understanding key signatures.
- To develop our confidence when identifying note names and rests.
- To *develop* an understanding of a tie.





Success Criteria

- I have developed my understanding of key signatures and the key signature for this piece of music.
- I have confidently identified note names, rests and understood the definition of a tie.



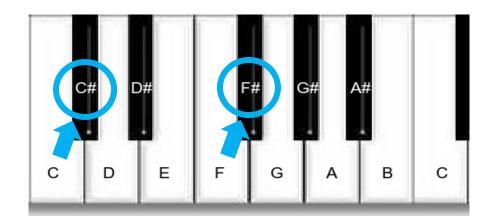


Key Signature




A Key signature is identified at the beginning of a piece of music. This piece is in D major because it has **TWO** sharps in the key signature.

A sharp note moves up by a *semitone*.



Music Literacy Task 1:



Music Literacy Task 2:

Look at the music and answer the questions below.

- 1. What is the name of the rest type in the **red** box and how many beats is it worth?
- 2. How many beats is the note type in the blue circle worth?



NEW CONCEPT: A Tie is a line drawn between two notes that have the same name. The value of both notes are added together.

Have we been successful today?

RECAP:





Success Criteria

- I have developed my understanding of key signatures and the key signature for this piece of music.
- I have confidently identified note names, rests and understood the definition of a tie.



