



S1 MUSIC

D E V E L O P I N G
S K I L L S

GUITAR





### **Starter:**

Give examples of good **technique** when playing the guitar?

(Discuss with the person next to you)







# **Guitar Technique:**

- Hold the guitar with the head of the guitar to your left-hand side.
- Thumb behind the neck of the guitar.
- The rest of the fingers curve and press down on the fingerboard.





# Today's Task:

### Learning Intentions:


- To develop confidence reading TAB notation.
- To perform the beginning rhythm for the Sweet Home Alabama riff.
- To perform the riff together as a class.

### Success Criteria:

- I can confidently read TAB notation.
- I have performed the first rhythm for the Sweet Home Alabama riff.
- I have attempted to perform the riff with the rest of the class.

## **RECAP**

How do you read guitar tab?




### O Note Types & Rests

Can we clap the rhythm highlighted in green?


#### **REST:**

Symbols that tell us when not to play in music. Every rest symbol has a different length/number of beats.



# Sweet Home Alabama







# Today's Task:

### Learning Intentions:

- To develop confidence reading TAB notation.
- To perform the beginning rhythm for the Sweet Home Alabama riff.
- To perform the riff together as a class.

### Success Criteria:

- I can confidently read TAB notation.
- I have performed the first rhythm for the Sweet Home Alabama riff.
- I have attempted to perform the riff with the rest of the class.