





S1 MUSIC

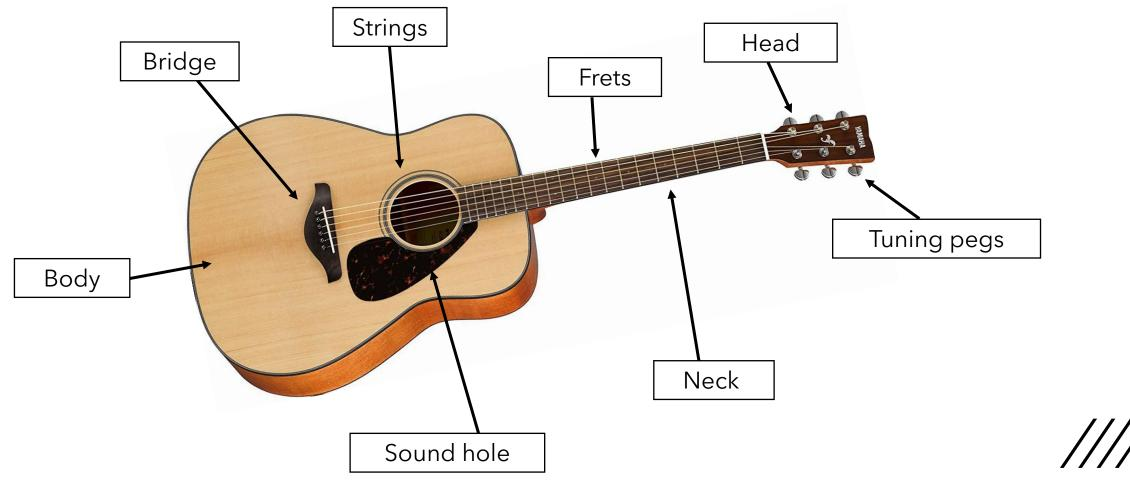
INTRODUCTION
TO

GUITAR



Starter:

Can you name any of the parts of the guitar?



Today's Task:

Learning Intentions:

- To develop an understanding of the layout of the Guitar.
- To develop an understanding of basic Guitar technique.
- To read TAB and play 8 notes in a row using the correct technique.

Success Criteria

- I have developed an understanding of the layout of the Guitar.
- I have developed an understanding of basic Guitar technique.
- I have successfully performed 8 notes in a row using the correct technique.





Guitar Technique


- Hold the guitar with the head of the guitar to your left-hand side.
- Thumb behind the neck of the guitar. The rest of the fingers curve and press down on the fingerboard.

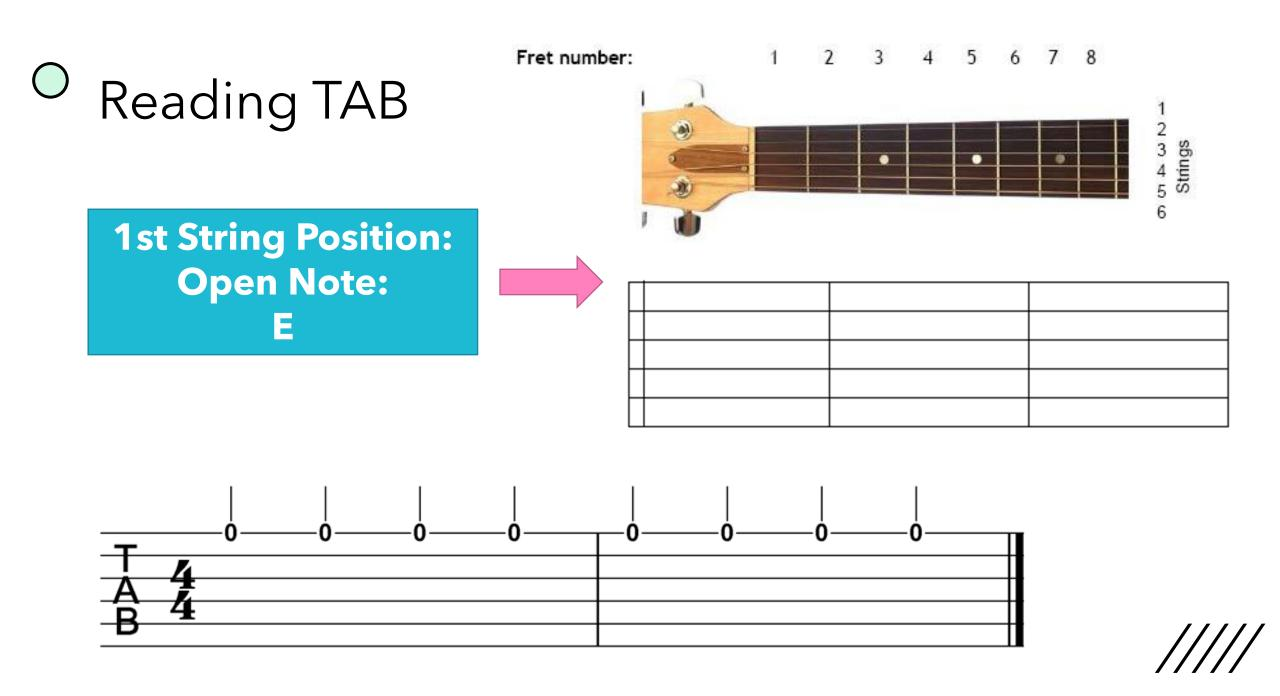




RIGHT HAND TECHNIQUE

- Use your thumb to pluck the lower sounding strings.
- Use fingers 2, 3 and 4
 to pluck the higher
 sounding strings.






 \bigcirc


Sometimes the proper notes are written above. This will help you with the rhythm.

How many beats is this note type worth?






Play 8 **'F's**




Play 8 **'G's**



Extension Task:

Can you work out how to play this?





Today's Task:

Learning Intentions:

- To develop an understanding of the layout of the Guitar.
- To develop an understanding of basic Guitar technique.
- To read TAB and play 8 notes in a row using the correct technique.

Success Criteria

- I have developed an understanding of the layout of the Guitar.
- I have developed an understanding of basic Guitar technique.
- I have successfully performed 8 notes in a row using the correct technique.





S1 Sweet Home Alabama



